BACDS Festive Fall Ball Saturday, November 14, 2015

San Mateo Masoníc Temple 100 N. Ellsworth Avenue, San Mateo, CA 94011

Workshop 2 - 4:30pm Dínner 5 - 6pm BALL 6:30 - 10:30pm Program designed and presented by GRAHAM CHRISTIAN

Music provided by ROGUERY Anita Anderson (WA), Dave Bartley (WA), Jim Oakden (CA), Shira Kammen (CA)

Sound Engineering: Marty Brenneis

The Commíttee: Co-Manager, Artístíc Dírector: Judy Rose Co-Manager: Joyce Cooper Regístrar: Loretta Reíd Web Master, Computer Graphícs: John Bergmann Treasurer: Jím Oakden

> Directions, details, & more at http://www.bacds.org/events/fallball2015

<u>The Dances</u>

The Hop Ground The Night Watch Kneeland Romp Round About Our Coal Fíre Oranges and Lemons Volpony The Short and the Tall Wa Is Me, What Mun I Do! Paul's Alley Mrs Beverídge's Ťríumph The Pilgrim The Archbishop The Young Widow Mrs. Savage's Whím A Clap of Thunder Round Pond Cheshíre Rounds Hazelfern Place

The Hop Ground

- A1 1-8 1s, taking inside hands, set twice to 2nd woman; 1s & 2nd woman circle L once around.
- A2 1-8 1s, taking inside hands, set twice to 2nd man; 1s & 2nd man circle L once around.
- B1 1-4 1s cross & go below, 2s move up.
 - 5-8 1s two-hand turn once-and-a-half, ending proper.
- B2 1-8 15 & 2s four changes of rights & lefts, starting with partner.



The Night Watch Devised by Rich Jackson

Longways duple ímproper

- A1 1-4 All set to partner. Men cast R halfway around the set, followed by partners.
 - 5-8 Women dance a R shoulder chevron (pass R shoulders with each other, ending in original places facing out then fall back) while men dance across the set, cast up or down the outside to face partner & dance forward into place (as women fall back). All end home improper.
- A2 1-4 All set to partner. Women cast R halfway around the set, followed by partner.
 - 5-8 All gypsy R with neighbor.
- B1 1-8 1st corners cross, 2nd corners cross; all circle L once around.
- B2 1-4 Two changes of rights & lefts, starting with partner; all gypsy 'R shoulder with partner.

Kneeland Romp

Devised by Gary Roodman.

- A1 1-4 1s cast to 2nd place, 2s move up.
 - 5-8 15 & 3s círcle L once around.
- A2 1-4 1s cast up to 1st place, 2s move down.
 - 5-8 15 & 2s círcle L once around.
- B1 1-8 1s lead down the center; skip back to the top & cast down into 2nd place.

9-12 Line set & turn single R back to places.

- B2 1-4 TOPS TURN, TWO CHANGES AT BOTTOM: 2s R-hand turn, 1s & 3s do 2 changes of rights & lefts.
 - 5-8 BOTTOMS TURN, TWO CHANGES AT TOP: 1s R-hand turn as 2s & 3s do 2 changes.
 - 9-12 TOPS TURN, TWO CHANGES AT BOTTOM: 3s R-hand turn as 1s & 2s do 2 changes.

Progression: 3-1-2.

Round About Our Coal Fíre

A1	1-4	1s lead down (1 bar), lead up (1 bar), cast down into 2nd place; 2s move up into 1st place.
	5-8	2s lead down (1 bar), lead up (1 bar), cast down ínto 2nd place; 1s move up ínto 1st place.
B1	1-4	The 1s & 2nd woman dance a hey for three across the set, 2nd woman passing 1st man by the L shoulder to begin.
А2	5-8	The 1s & 2nd man dance a hey for three across the set, 2nd man passing 1st woman by the R shoulder to begin. All home.
	1-4	1st woman advances toward 2nd man, who falls back a little; she takes him by two hands & draws him to the center of the set; two-hand turn once around.
	5-8	1st man advances toward 2nd woman, who falls back a líttle; he takes her by two hands & draws her to the center of the set; two-hand turn once around.
В2	1-4	1s cross & go below, 2s move up. 1s two-hand turn halfway & fall back a little in progressed places.
	5-8	1s & 2s, four changes of a circular hey, starting with partner.

Oranges and Lemons 4-couple square Г. All in a double & fall back, twice. A1, A2 Men honor current partners, then corners; circle halfway & fall into places. Women honor current \mathcal{B}_1 corners, then partners; círcle halfway. All that again from these places to home, circles \mathcal{B}_2 going counterclockwise. IJ. Partners síde (Sharp style) twíce. A1, A2 Partners take R-hands & release them (with step B1, B2 & honor), then L; two changes of a grand chain. Do this three more times to places. III. Partners arm R then L, ending in two facing lines on the first corner axis. (Head men & side women A1, A2 stand at the ends of the lines). 1-6 All honor opposite, then partner; circle with B1 opposite couple, head men releasing hands with side women to form new lines on the second corner axis facing a different couple. 7-12 Repeat B1: 1-6.

B2 Repeat B1 to places.

Volpony


- A1 1-4 Taking hands in a ring of four, 1s & 2s set R &L; circle R halfway.
 - 5-8 That again, to places.
- A2 1-4 1s cast down into 2nd place, 2s move up; partners two-hand turn halfway.
 - 5-8 2s cast down into 2nd place, 1s move up; partners two-hand turn halfway.
- B1 1-4 Partners R shoulder back-to-back.
 - 5-8 Three changes of rights & lefts, thus: partners Rhand, neighbors L-hand, partner two-hand turn halfway, & all face up.
- B2 1-4 Full double figure-eight, 2s casting down & 1s crossing up to begin (1 bar per change), to end with 1s close to partner & facing down, 2s on the sidelines & facing up.
 - 5-8 1s lead down through the next 2s below, while
 2s dance up around next 1s above; 1s cast back &
 2s lead down to progressed places.

The Short and the Tall

Devised by Ron Coxall

Four couple longways, 2s and 4s improper

- A1 R-hands across in fours. All follow the leader; middle men (M2 & M3) lead the others in their stars, pass each other by the L & bear L around the other group to face partners. (M2 stops in W3's place, W1 in M4's, & so on. Order is now 4-3-2-1; 4s with 2s improper.)
- A2 L-hands across in fours. All follow the leader again: middle men pass R shoulders & bear R to home places.
- B1 Circle 8 L halfway. All two-hand turn partner.
- B2 1s (now at the bottom) arch, others lead down through the arch & cast back. Partners back-to-back R shoulder.




Wa Is Me, What Mun I Do!

A1 1st man set L (1 bar); 1st & 2nd women join him to set 1-4 R (1 bar); those three join hands & circle L until 1st man approaches 2nd woman's place (2 bars). 1st man, releasing L-hand with partner, leads the two 5-8 women around & below the standing 2nd man, until 1st man is in 2nd woman's original place. 2nd man set L (1 bar); 1st & 2nd women join him to set A_2 1-4 R (1 bar); those three join hands & circle left until 2nd man approaches 1st woman's original place. 2nd man, releasing L-hand with 1st woman, lead the 5-8 two women around & below the 1st man until 2nd man is in 1st woman's original place. All progressed & ímproper. All fall back on the sides & come forward to meet with B1 1-2 single steps, thus: fall back (step-close), then come forward (step-close). Taking two small slip steps (L-close; L-close), all move once place clockwise in the duple minor set, to end with 3-4 women above, men below, facing partners. 5-6 Partners lead out at the sídes, turn, & lead back. 7-8 All cast over R shoulder, moving clockwise one position to end in original places. 9-10 1st man & 2nd woman meet & fall back. 11-12 1st woman & 2nd man meet & fall back. 13-16 Three changes of rights & lefts, beginning with partner.

Paul's Alley

- A1 1-4 1s two-hand turn once around, moving down into 2nd place, while 2s long cast up into 1st place.
- A2 1-4 2s two-hand turn once around, moving down into 2nd place, while 1s long cast up into 1st place.
- B1 1-4 Neighbors lead out (1 bar) & back (1 bar). Partners set R & L.
- B2 1-4 Three changes of a circular hey, starting with partner.



Mrs. Beverídge's Tríumph

Devised by Beverly Francis and Susan Amesse

- A1 1-4 1st woman sets to 2nd man, who falls back a double away from her; 1st woman dances between the men & turns R behind her partner to return to her starting spot. The other three dancers cast R to follow her.
 - 5-8 All four dance single-file clockwise halfway around.
- A2 1-4 2nd woman sets to 1st man, who falls back a double away from her; 2nd woman dances between the men & turns L behind her partner to return to where she started the figure. The other three dancers cast L to follow her.
 - 5-8 All four dance single-file counterclockwise halfway around to home places.
- B1 1-8 1s cast down & meet to form the middle of a line of four. 2s lead up & cast out to the ends of the line. Line of four goes up a double & back, ends turn in.
- B2 1-4 Círcle left once around; 1s lead up through the 2s & cast back to progressed places.

The Pílgrím

- A1 1-4 1st corners R-hand turn once around.
 - 5-8 1s & 2s circle L halfway; all turn single L. All progressed & improper.
- A2 1-4 2nd corners (1st woman & 2nd man) R-hand turn once around.
 - 5-8 1s & 2s circle L halfway; all turn single L. All home.
- B1 1-8 1s half figure-eight down through the 2s; then 2s half figure-eight up through the 1s.
- B2 1-4 1s lead down into progressed places & turn single away from each other (1st man R, 1st woman L) as 2s move up the sidelines into progressed places. All end facing neighbor.
 - 5-8 Three changes of a circular hey, neighbors passing by R shoulders to start.

The Archbishop

Devised by Fried Herman Four-couple longways

- A1 1-8 1st man & 4th woman cast into neighbor's place, set to each other; turn two-hands once around.
- A2 1-8 1st woman & 4th man, as above.
- B1 1-2 Middle couples face end couples; middle couples make arches & dance over end couples who dance into middle.
 - 3-4 All change hands & repeat, current middle couples make arches & dance out to ends.
 - 5-8 Middle couples circle halfway, cross with partner by R shoulder past partner's place so that the set becomes round.
- B1 1-8 All eight-hands circle L halfway, partners twohand turn once-and-a-half to end progressed in longways formation.

Progression: 3-1-4-2.

The Young Widow Devised by John Griffiths Tríple Mínor 1-8 1s & 2s R-hand star: L-hand star. A1 A2 1-4 1s lead down (2 bars); two-hand turn halfway. 5-8 15 lead to the top (skípping); cast down into 2nd place improper; 25 move up. 1-4 Taking hands in lines of three, all set R & L \mathcal{B}_1 twice. All six circle L halfway ending proper with 1s in \mathcal{B}_2 5-8 progressed positions, 2's facing up, 3's facing down (25 & 35 now improper).

C 1-8 2s & 3s set R & L twice to opposite (4 bars), two changes of rights & lefts starting with opposite (R to opposite, L to partner to cross to original side).



Mrs. Savage's Whím

- A1 1-4 1st man, step & honor 2nd woman: R then L (2 bars). 1st & 2nd men two-hand turn once around (2 bars).
 - 5-8 1s back-to-back R shoulder (2 bars); turn single R (2 bars).
- A2 1-4 2nd woman, step & honor 1st man: R then L (2 bars). 2nd & 1st women two-hand turn once around (2 bars).
 - 5-8 2s back-to-back R shoulder (2 bars); turn single R (2 bars).
- B 1-4 1s cross & go below, 2s move up (2 bars). Partners all back-to-back R shoulder.
 - 5-8 1s half figure-eight up through the 2s (2 bars); turn single down (1st man R, 1st woman L).

A Clap of Thunder

Devised by Sharon Green, Luanne Stíles, Florentína Corbescu, Kít Clarke, and Maríe-Louíse Hendel

- A1, A2 Partners side R & turn single L; then side L & turn single R.
- B1 1-4 Facing in on the diagonal, all advance two steps, pause, clap, then turn single R back to places.
 - 5-10 1st corners cross; 2nd corners cross. 1s cast up,2s two-hand turn halfway ending in a line of four facing up.
- B2 1-10 Line up a double; fall back into longways; 1s cast down & half figure-eight up while 2s lead up, cast down, & lead up.

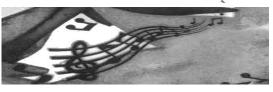


Round Pond				
Devísed b	y Pat Shaw			
Three-coi				
Г.				
A1, A2	All círcle L; set to partners & turn síngle. Repeat círclíng R.			
B	Canon: 1s R-hand turn, L-hand turn, lead across the set, separate, & cast back to places, R-hand turn, then L-hand turn. 2s wait 4 bars, then R-hand turn, L-hand turn, lead across the set, separate, & cast back to places, R-hand turn. 3S wait for 8 bars, then R-hand turn, L-hand turn, lead across the set, separate, & cast back to places.			
II.				
A1, A2	All side (Sharp style) with partners; set & turn single; repeat.			
${\mathcal B}$	Canon: As in I, except that the 2s start the sequence.			
III.				
A1, A2	All arm R with partner, set, & turn single; arm L, set, & turn single.			
${\mathcal B}$	Canon: As in I, except that the 3s start the sequence.			
Coda:	·			
A1, A2	All circle L, set & turn single; repeat circling right.			

Cheshíre Rounds

- A1 1-4 1st woman cast down, dance clockwise around the standing 2s to end in partner's place, while 1st man follows partner across the set & dances up the center (going around 2nd woman only) to end in partner's place.
- A2 1-4 2nd man cast up, dance clockwise around standing 1s, to end in partner's place, while 2nd woman follows partner across the set & dances down the center (going around 1st woman only) to end in partner's place. All improper.
- B1 1-4 1s cross & go below, while 2s two-hand turn halfway & lead up; partners two-hand turn once around. All progressed.
- B2 1-4 Four changes of rights & lefts, starting with partner.





Hazelfern Place

Devised by Chris Sackett and Brooke Friendly

- A1 1-8 Partners back-to-back; 2-hand turn.
- A2 1-4 Neighbors mirror back-to-back (2s split the 1s).
 - 5-8 Neighbors mirror-hand turn (men L, women R)
 1 ¼ (2s inside to begin) ending in a line of 4
 facing up, 2s in the middle.
- B1 1-4 Línes lead up a double & fall back.
 - 5-8 2s lead up & cast down, ending in the middle while 1s cast, cross up & cast to other end of the line, all facing down.
- B2 1-4 Línes lead down a double & back.
 - 5-8 2s lead down & cast up into progressed places while 1s cast up & cross down into progressed places.

THAN THAT THE

Dan	ce Notes	